

Our Story



Our dedicated team is comprised of design engineers and Amish craftsmen. Together we build products on three fundamental principles: Quality, Comfort, and Longevity. We proudly source all of our raw materials within America.

- 27 industry leading colors options; all with guaranteed color stay protection
- Top quality recycled HDPE (#2 Plastics), postconsumer poly lumber
- Marine grade stainless steel hardware
- Ergonomically focused designs
- Exclusive styling and unique furniture features

Ensconce Yourself and Experience the Daze Decor Difference!

20 Year Warranty





Enviormentally Conscious.

We use building materials comprised of recycled high density polyethylene which originated from milk jugs, plastic caps, and detergent bottles. Sustainability!



Durable and Lasting Color.

We've got you covered! You can forget about yearly painting, staining and weatherproofing.




Nuts and Bolts.

Delivering long lasting comfort! We use American sourced, marine grade 316 stainless hardware and sealing bearings.

ADIRONDACK

Seating









ADIRONDACK

SIZE: W 30" x D 32" x H 38" / Seat 17"

Model ID CAD001

ADIRONDACK FOLDING

SIZE: W 30" x D 35" x H 38"/ Seat 15"

Model ID CAD002

ADIRONDACK

W/ PULL OUT OTTTOMAN SIZE: W 30" x D 32" x H 38"/ Seat 15"

Model ID CAD003



SWIVEL GLIDER

SIZE: W 28" x D 29" x H 54" / Seat 19" OPTIONS: Rounded Back INFO: Back is slightly more reclined than the Classic

Model ID

CLASSIC

CGL003

ROCKING CHAIR

SIZE: W 28" x D 32" x H 39" / Seat 18" OPTIONS: Rounded Back, Scalloped Back

Model ID CRC001



GLIDER

TALL BACK

SIZE: W 28" x D 32" x H 54" / Seat 19" OPTIONS: Rounded Back INFO: Back is slightly more reclined than the Classic

Model ID CGL003







END TABLES

DH SIZE: W 18.5" x D 14" x H 21" CH SIZE: W 18.5" x D 14" x H 27"

Model ID ET000




Model ID ET0002




PATIO CHAIRS

SWIVEL ONLY

DH SIZE: W 28" x D 26" x H 39"/ Seat 18" CH SIZE: W 28" x D 26" x H 45"/ Seat 24" BH SIZE: W 28" x D 26" x H 51"/ Seat 30" OPTIONS: Rounded Back, Scalloped Back





CDH002 CCH002 CBH002



CLASSIC DH SIZE: W 28" x D 27"

Coming Soon

PATIO CHAIRS

DH SIZE: W 28" x D 27" x H 39" / Seat 18" CH SIZE: W 28" x D 32" x H 45" / Seat 24" BH SIZE: W 28" x D 34" x H 51" / Seat 30" OPTIONS: Rounded Back, Scalloped Back

DH Model ID CH Model ID BH Model ID

DINING HEIGHT(D or DH) Table Top 30", COUNTER HEIGHT(C or CH) Table Top 36", BAR HEIGHT (B or BH) Table Top 42"



TETE-A-TETE OVERSIZED

DH SIZE: W 69" x D 36" x H 39" SH-18" CH SIZE: W 69" x D 36" x H 45" SH-24" BH SIZE: W 69" x D 36" x H 51" SH-30" OPTIONS: Rounded Back, Scalloped Back

OPTIONS: Rounded Back, Scalloped Bac

TATD02 TATC02 TATB02

DINING HEIGHT(D or DH) Table Top 30", COUNTER HEIGHT(C or CH) Table Top 36", BAR HEIGHT (B or BH) Table Top 42"









CUSTOMIZATIONS & COLORS

How to Order

Seating

- 1)Choose Framing and Arm Color
 - Select One Solid Color (16 choices)
- 2)Choose Seat and Back Slat Color
 - Select One Solid or Multi-tone Color (27 choices)

Tables

1)Choose Framing Color

- Select One Solid Color (16 choices)
- 2)Choose Table Top Color



Select One Solid or Multi-tone Color (27 choices)

1)Rounded Chair Back

Standard for ALL chairs: patio, swivel, gliders, rockers, swings, benches, Adirondacks, oversized, tall back

2)Scalloped Chair Back

- Available at no charge: patio, swivel, gliders, rockers, swings, benches.
- Not Available: Adirondack, oversized, tall back.

3)Umbrella Hole

- Available at no charge: Square, Round, and/or Rectangle patio tables.
- Available as an upcharge: Rectangle 6' Picnic Table, Tete-atete connecting table, and/or classic end tables.
- Not Available: Pedestal Table, Lanai Table, Grill Table, End table w/cup holders.
- Mandatory: Octagon picnic table. •

4) Table Border (Option to match your table base color)

- Available at no charge: 44x44 square table border.
- Available as an upcharge: 42x72 rectangle table border.
- Not Available: All other tables.

5)Cup Holder

- Dimensions L 6.5" x W 4.25" x H 3.5"
- Holds any tumbler or glass up to 3.25" diameter. Choose from any solid color choice.



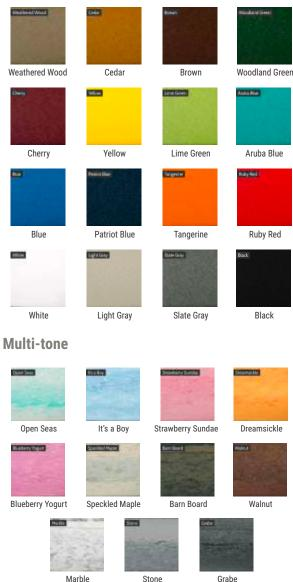








COLORIZE Solid Color









Additional Information


Warranty.

Daze Decor's high-density polyethylene (HDPE) outdoor furniture carries a limited warranty against manufacturer defects in craftmanship and materials for the period of twenty (20) years of residential use or five (5) years of commercial use from the date of original purchase. Ask your dealer for more details.

Hardware.

Daze Decor furniture is built and assembled with marine grade stainless steel hardware as it is proven to be more resistant to seasonal and environmental corrosion.







Lasting Color.

The main product used to construct Daze Decor furniture is HDPE or poly for short. We use post-consumer recycled #2 plastics that are melted down and extruded into planks. Preextrusion, the molten plastic is infused with UV inhibitors (and coloring) that goes all the way through the poly lumber and gives it an unmatched protection in extreme environmental conditions.

Care and Maintenance.

For a quick clean or prior to guest arrival use a mixture of mild dish soap and warm water with a soft bristled brush. Be sure to rinse thoroughly.

